

What is Point In Time (PIT)?

U.S. Department of Housing and Urban Development (HUD) requires Continuum of Cares (CoC) to conduct a count of all sheltered and unsheltered people experiencing homelessness every other year. The Sutter Yuba Homeless Consortium, with the help of partner agencies, conducts a survey of those experiencing homelessness throughout Sutter and Yuba Counties and submits the data collected to HUD. The PIT count in 2023 was conducted on 1/22/2023 and represents a snapshot of homelessness in our area on one night. All data in this report is self disclosed by those surveyed. Not all questions within the survey were answered.

How PIT was different in 2021

Due to the COVID-19 Pandemic, HUD allowed an alternate dataset to be used in place of doing a physical count for 2021. The dataset used came from the CoC's Homeless Management Information System (HMIS) providing unduplicated numbers. Instead of physically counting on one night in January the dataset compiled information on those accessing the Coordinated Entry System between 10/27/20 to 1/27/21. This three month timeline reflects more of a time-lapsed photo than a snapshot, resulting in what appears to be an increase in homelessness in our area, but is rather a result of the difference in collection method.

Total PIT Count Total Persons Experiencing Homelessness: 963

Sutter: 418

Yuba: 545

Precariously Housed

During the PIT Count, people were interviewed who were not considered homeless by HUD's definition, however they may be considered homeless by other federal statutes. They are referred to here as "Precariously Housed," meaning staying with friends/family or paying for a motel themselves. Those Precariously Housed were surveyed as they were encountered by those conducting the PIT surveys.

> Total Persons Precariously Housed: 252 Sutter: 105 Yuba: 147



Sutter County

Yuba County

Sheltered

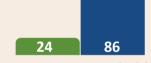
Unsheltered

Total Persons

Total Persons Experiencing Homelessness: 963 Total Sutter Persons: 418 Total Yuba Persons: 545







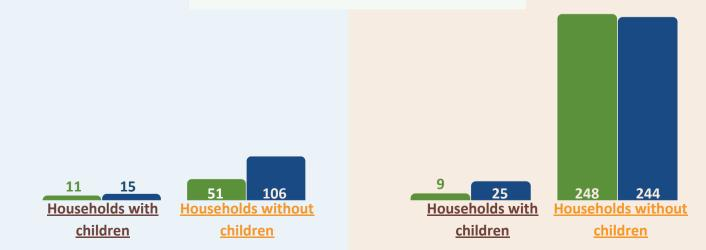


Persons in Households with children

Persons in Households without children

Households

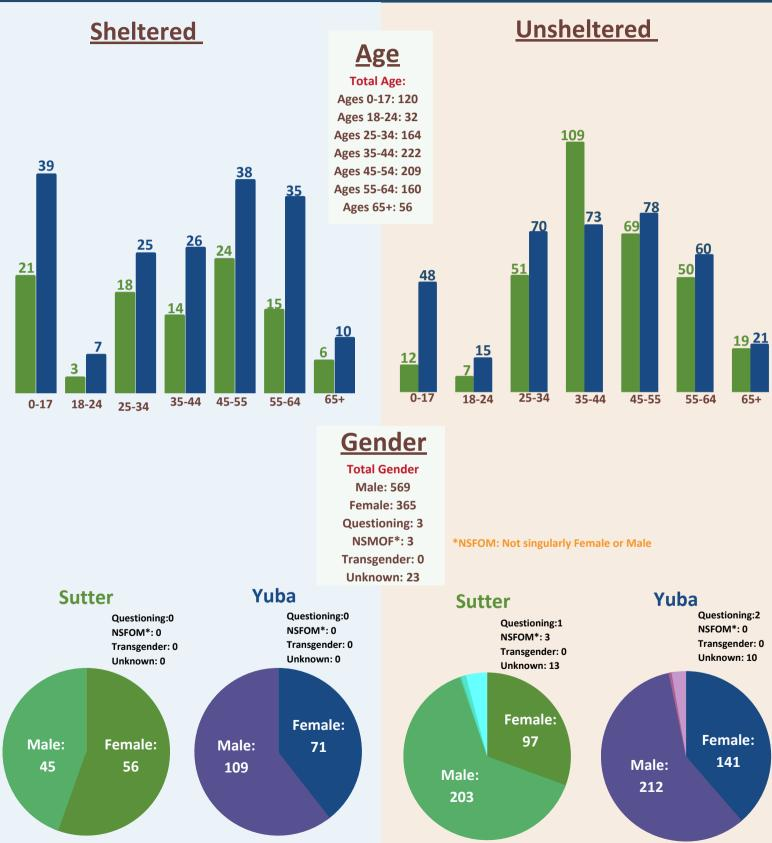
Total Households Experiencing Homelessness: 709 Total Sutter Households: 319 Total Yuba Households: 390



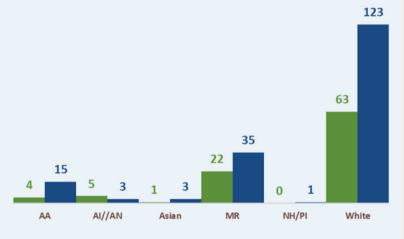


Sutter County

Yuba County









AA: African American

AI/AN: American Indian/Alaskan Native

MR: Multi Racial

NH/PI: Native Hawaiian, Pacific Islander



Total Ethnicity Hispanic: 140 Non-Hispanic: 745 Unknown: 78





Sheltered

PIT Count 2023 Sheltered and Unsheltered

Sutter County

Yuba County

Unsheltered

Household Types

	Sutter	Yuba			Sutter	Yuba
Parenting Youth:	1	2		Parenting Youth:	0	0
Unaccompanied Youth:	1	2	ι	Jnaccompanied Youth:	2	7
Veteran:	3	11		Veteran:	27	16
Chronic Homeless:	34	60		Chronic Homeless:	110	120
		<u>Sub Pop</u>	oulations			
	Sutter	Yuba			Sutter	Yuba
Serious Mental Illness*:	18	60	S	Serious Mental Illness*:	57	85
Substance Abuse Disorder*:	9	7	Subs	tance Abuse Disorder*:	34	24
Domestic Violence :	8	3	Domestic Violence : 19 1		12	

*Serious Mental Illness and Substance Abuse Disorder are calculated if the client feels they will be of long duration or impair their ability to live independently

<u>Clients Stating They Became</u> <u>Homeless in a Regional City or Town</u> Clients Stating They Consider a Regional City or Town as Home

Not all Persons Experiencing Homelessness answered this series of questions.

Jurisdictions not identiified as where a person became homeless or consider home are not included.

Yuba County			
			Total HUD Defined
City	Sheltered	Unsheltered	Homeless
Brownsville	0	2	2
District 10	0	0	0
Dobbins	0	7	7
Linda	8	12	20
Loma Rica	2	1	3
Marysville	93	132	225
Olivehurst	34	47	81
Plumas Lake	0	1	1
Smartsville	0	1	1
Total:	137	203	340

Sutter County				
			Total HUD Defined	
City	Sheltered	Unsheltered	Homeless	
Live Oak	2	9	11	
Sutter	6	2	8	
Yuba City	77	137	214	
Total:	85	148	233	

Yuba County				
City	Sheltered	Unsheltered	Total HUD Defined Homeless	
City Brownsville	0	2	2	
District 10	0	1	1	
Dobbins	0	0	0	
Linda	9	13	22	
Loma Rica	0	0	0	
Marysville	101	168	269	
Olivehurst	28	22	50	
Plumas Lake	0	0	0	
Smartsville	0	0	0	
Total:	138	206	344	

Sutter County				
			Total HUD Defined	
City	Sheltered	Unsheltered	Homeless	
Live Oak	5	1	6	
Sutter	1	4	5	
Yuba City	90	158	248	
Total:	96	163	259	



Definitions

- <u>Chronic Homeless</u>: When an individual has a disabling condition and has lived in a shelter, safe haven, or place not meant for human habitation for 12 continuous months or for 4 separate occasions in the last three years totaling 12 months.
- <u>CoC</u>: The Continuum of Care (CoC) Program is designed to promote communitywide commitment to the goal of ending homelessness; provide funding for efforts by nonprofit providers, and enable State and local governments to quickly rehouse homeless individuals and families while minimizing the trauma and dislocation caused to homeless individuals, families, and communities by homelessness; promote access to and effect utilization of mainstream programs by homeless individuals and families; and optimize self-sufficiency among individuals and families experiencing homelessness. Sutter Yuba Homeless Consortium is the CoC (https://www.syhomelessconsortium.org/).
- <u>Coordinated Entry Process</u>: A Coordinated Entry Process (CEP) helps communities prioritize shelter and housing assistance based on vulnerability and severity of needs to ensure that people who are in the most need can receive assistance in a timely manner. In addition, a CEP provides information about service needs and gaps to help communities plan their assistance and identify necessary resources. Accordingly, the CEP described here covers the entire geographic area of Sutter and Yuba Counties.
- <u>Domestic Violence</u>: This subpopulation category of the PIT includes adults who have been victims of domestic violence, dating violence, sexual assault, or stalking.
- <u>HIV/AIDS</u>: This subpopulation category of the PIT includes adults who have been diagnosed with AIDS and/or have tested positive for HIV.
- Household: One or more people living together.
- HUD: U.S. Department of Housing and Urban Development (https://www.hud.gov/).
- Living independently: When a person in a household is able to live without the assistance of another household member.
- <u>Parenting Youth</u>: A youth who identifies as the parent or legal guardian of one or more children who are present, with or sleeping in the same place as that youth parent, where there is no person over age 24 in the household.
- <u>Persons</u>: Individuals that were counted in the PIT.
- <u>Self Disclosed</u>: At intake a client provides information about their situation that an agency doesn't verify.
- <u>Serious Mental Illness</u>: This subpopulation category of the PIT includes adults with a severe and persistent mental illness or emotional impairment that seriously limits a person's ability to live independently. Adults with SMI must also meet the qualifications identified in the term for "disability" (e.g., "is expected to be long-continuing or indefinite duration").
- <u>Sheltered</u>: Households that are living in emergency shelter, motels paid for by an agency, bridge housing, or a safe haven.
- <u>Substance Abuse Disorder (SUDs)</u>: This subpopulation category of the PIT includes adults with a substance abuse problem (alcohol abuse, drug abuse, or both). Adults with a substance use disorder must also meet the qualifications identified in the term for "disability" (e.g., "is expected to be long-continuing or indefinite duration").
- <u>Unaccompanied Youth</u>: Unaccompanied youth are persons under age 25 who are not accompanied by a parent or guardian, and are not a parent presenting with or sleeping in the same place as his/her child(ren). Unaccompanied youth are single youth, youth couples, and groups of youth presenting together as a household.
- <u>Unsheltered</u>: Households who are living in a place not meant for human habitation.
- <u>Veteran</u>: This subpopulation category of the PIT includes adults who have served on active duty in the Armed Forces of the United States. This does not include inactive military reserves or the National Guard unless the person was called up to active duty.